R1275

PRODUCT DETAILS

Model : R1275 Voltage : 12V

Battery : Deep Cycle Flooded Lead Acid Battery

Material : Polypropylene Plastic



PHYSICAL SPECIFICATIONS

BCI		Dimension (mm)				- Electrolyte	Weight
BCI Size	Voltage	Length	Width	Height Total Height		Quantity (L)	(kg)
GC12	12V	329	181	245	278	6.8	39

ELECTRICAL SPECIFICATIONS

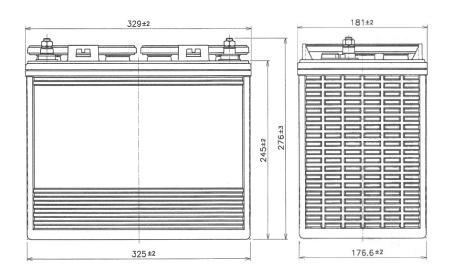
Reserved Ca	pacity (mins)	Capacity Amp-Hours (Ah)				Energy (KWh)
@25 Amps	@75Amps	5-hr	10-hr	20-hr	100-hr	Lifergy (Kvvii)
280	70	120	134	150	166	2

TERMINAL CONFIGURATIONS

EHPT	Embedded Hig Terminal	Embedded High Profile Terminal			
	Terminal Height	33 mm			
	Torque Value	10.8-11.8 Nm			
	Bolt	5/16"			

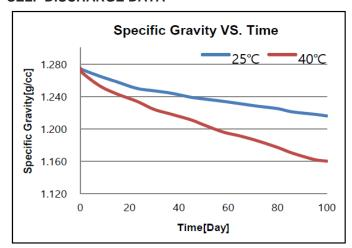
EAPT	Embedded Automotive Post Terminal		
	Terminal Height	27.4 mm	
	Torque Value	10.8-11.8 Nm	

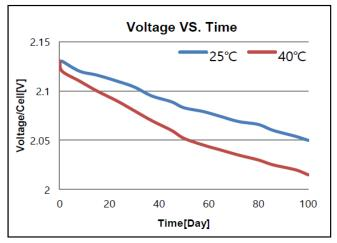
BATTERY DIMENSIONS



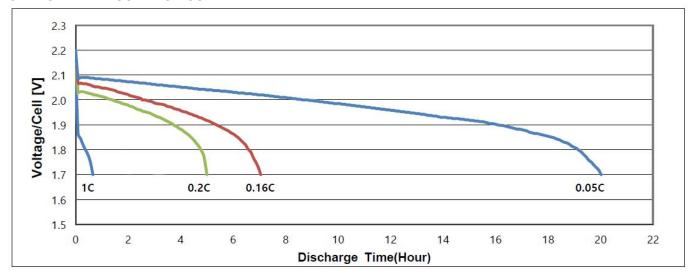


SELF DISCHARGE DATA





CAPACITY BY DISCHARGE CURRENT



CHARGING INSTRUCTIONS

System Voltage	6V	8V	12V	24V	36V	48V
Bulk Charge	7.4	9.9	14.8	29.6	44.5	59.3
Float Charge	6.7	9.0	13.5	27.0	40.5	54.0
Equalize Charge	8.1	10.8	16.2	32.4	48.6	64.8

*Charger voltage settings (at 25°C). Do not install or charge batteries in a sealed or non-ventilated compartment. Constant under or overcharging will damage the battery and shorten its life as with any battery

Charging Temperature	
Add	Subtract
0.005V per cell for every	0.005V per cell for every
1°C below 25°C	1°C above 25°C
Operational Data	
-20°C to +45°C	5-15% per month
At temperatures below 0°C	depending on storage
maintain SOC>60%	temperature conditions

Delta-Q Reference: Algorithm ID 71

CYCLE SERVICE LIFE: BCIS-06 [100% DOD @ 27°C]

