

# DATA SHEET

# **MOTIVE J305PG-AC**

MODEL J305PG-AC with Bayonet Cap

VOLTAGE 6

MATERIAL Polypropylene DIMENSIONS Inches (mm)

BATTERY Deep-Cycle Flooded/Wet Lead-Acid Battery

COLOR Maroon

WATERING HydroLink™ Watering System





# 6 VOLT

# **PHYSICAL SPECIFICATIONS**

| BCI | MODEL NAME | VOLTAGE | CELL(S) | TERMINAL TYPE <sup>G</sup> | DIMENSIONS <sup>c</sup> INCHES (mm) |            | WEIGHT HLBS. (kg) |         |
|-----|------------|---------|---------|----------------------------|-------------------------------------|------------|-------------------|---------|
| 000 | IOOEDO AO  |         | 2       | 7                          | LENGTH                              | WIDTH      | HEIGHT F          | 00 (44) |
| 902 | J305PG-AC  | б       | 3       | /                          | 12.17 (309)                         | 6.85 (174) | 14.41 (366)       | 96 (44) |

# **ELECTRICAL SPECIFICATIONS**

| CRANKING PERFORMANCE              |                   | CAPACITY A MINUTES |           | CAPACITY <sup>B</sup> AMP-HOURS (Ah) |       |       | ENERGY (kWh) | INTERNAL RESISTANCE (m $\Omega$ ) | SHORT CIRCUIT CURRENT (amps) |   |
|-----------------------------------|-------------------|--------------------|-----------|--------------------------------------|-------|-------|--------------|-----------------------------------|------------------------------|---|
| C.C.A. <sup>D</sup> @ 0°F (-18°C) | C.A.E@ 32°F (0°C) | @ 25 Amps          | @ 75 Amps | 5-Hr                                 | 10-Hr | 20-Hr | 100-Hr       | 100-Hr                            |                              |   |
| _                                 | _                 | 711                | 195       | 271                                  | 304   | 330   | 367          | 2.20                              | _                            | _ |

# **CHARGING INSTRUCTIONS**

| CHARGER VOLTAGE SETTINGS (AT 77°F/25°C) |      |       |       |       |       |  |
|---|------|-------|-------|-------|-------|--|
| SYSTEM VOLTAGE                          | 6V   | 12V   | 24V   | 36V   | 48V   |  |
| Bulk Charge                             | 7.41 | 14.82 | 29.64 | 44.46 | 59.28 |  |
| Float Charge                            | 6.75 | 13.50 | 27.00 | 40.50 | 54.00 |  |
| Equalize Charge                         | 8.10 | 16.20 | 32.40 | 48.60 | 64.80 |  |

Do not install or charge batteries in a sealed or non-ventilated compartment. Constant under or overcharging will damage the battery and shorten its life as with any battery.

# **CHARGING TEMPERATURE COMPENSATION**

| ADD  | SUBTRACT   |
|--|--|
| 0.005 volt per cell for every 1°C below 25°C 0.0028 volt per cell for every 1°F below 77°F | 0.005 volt per cell for every 1°C above 25°C 0.0028 volt per cell for every 1°F above 77°F |

# **OPERATIONAL DATA**

| OPERATING TEMPERATURE   | SELF DISCHARGE   |
|---|--|
| -4°F to 113°F (-20°C to +45°C). At<br>temperatures below 32°F (0°C) maintain a<br>state of charge greater than 60%. | 5 – 15% per month depending on storage temperature conditions. |

# **RECYCLE RESPONSIBLY**





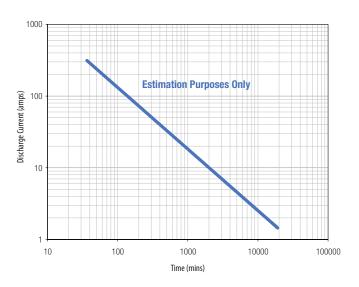


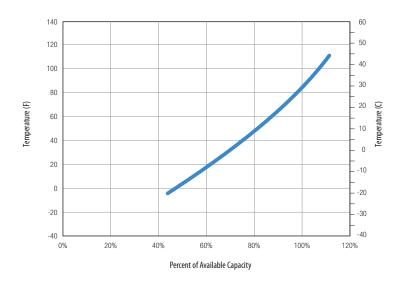
#### **STATE OF CHARGE** MEASURE OF OPEN-CIRCUIT VOLTAGE

| PERCENTAGE CHARGE | SPECIFIC GRAVITY | CELL  | 6 VOLT       |  |
|-------------------|------------------|-------|--------------|--|
| 100               | 1.277            | 2.122 | 6.37         |  |
| 90                | 1.258            | 2.103 | 6.31         |  |
| 80                | 1.238            | 2.083 | 6.25         |  |
| 70                | 1.217            | 2.062 | 6.19         |  |
| 60                | 1.195            | 2.040 | 6.12         |  |
| 50                | 1.172            | 2.017 | 6.05         |  |
| 40                | 1.148            | 1.993 | 5.98         |  |
| 30                | 1.124            | 1.969 | 5.91<br>5.83 |  |
| 20                | 1.098            | 1.943 |              |  |
| 10                | 1.073            | 1.918 | 5.75         |  |

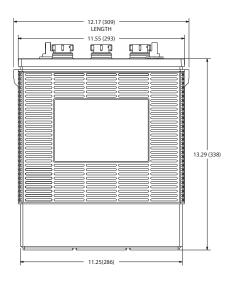
# TROJAN J305PG-AC PERFORMANCE

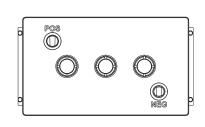
# PERCENT CAPACITY VS. TEMPERATURE

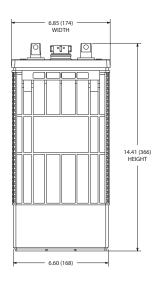




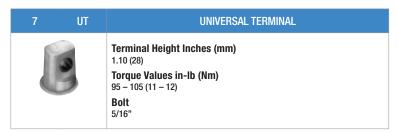
# **BATTERY DIMENSIONS** (shown with UT)







# TERMINAL CONFIGURATIONS<sup>6</sup>



- The number of minutes a battery can deliver when discharged at a constant rate at 80°F (27°C) and maintain a voltage above
- 1.75 Wcell. Capacities are based on peak performance.

  The amount of amp-hours (Ah) a battery can deliver when discharged at a constant rate at 80°F (27°C) and maintain a voltage above 1.75 Wcell. Capacities are based on peak performance.
- Dimensions may vary depending on type of handle or terminal. Batteries should be mounted with 0.5 inches (12.7 mm) spacing minimum. C.C.A. (Cold Cranking Amps) - the discharge load in amperes which a new, fully charged battery can maintain for 30 seconds at 0°F (-18°C) at a voltage above 1.2 V/cell.
- E. C.A. (Cranking Amps) the discharge load in amperes which a new, fully charged battery can maintain for 30 seconds at 32°F (0°C) at a voltage above
- CA. Cleaning Anjap. The deschaleg lead in an Imperes which a reve, tay viged basety call maintain to 30 seconds at 32 1.2 Woell. This is sometimes referred to as marine cranking amps @ 32°F or M.C.A. @ 32°F. Height taken from bottom of the battery to the highest point on the battery. Heights may vary depending on type of terminal. Terminal images are representative only.
- H. Weight may vary.





Designed in compliance with applicable BCI, DIN, BS and IEC standards. Tested in compliance to BCI and IEC standards.

